

EE85 Series

CO₂ Transmitter and Switches for Duct Mounting

Duct mounted CO₂ transmitters and switches of the EE85 series are designed for HVAC applications. The CO₂ sensing element uses the Non-Dispersive Infrared Technology (NDIR). A patented auto-calibration procedure compensates for drift caused by the aging of the sensing element and guarantees outstanding long term stability.

Installed into a duct a small flow of air will be established by convection through the probe into the transmitter housing and back into the duct. Inside the transmitter housing the air will diffuse through a membrane into the CO₂ sensing element.

The operation in closed loop air stream avoids pollution of the CO sensor.

Measuring ranges of 0...2000/5000/10000ppm correspond to an analogue interface of 0 - 5/10V or 4 - 20mA. Selectively a switching

output with adjustable switching point and hysteresis is available. The instruments can be easily positioned in the duct with the standard mounting flange.



Typical Applications

Features

building management for residental and office areas ventilation control

very simple installation compact housing auto-calibration measuring ranges: 0...10000ppm analogue or switching output

Technical Data __

Measuring Values

\boldsymbol{c}	•	7	١.
•		J	,
_	3	_	2

Measurement principle	Non-Dispersive In	Non-Dispersive Infrared Technology (NDIR)		
Sensing element	E+E Dual Source	E+E Dual Source Infrared System		
Measuring range	02000 / 5000 / 1	02000 / 5000 / 10000ppm		
Accuracy at 25°C (77°F)	02000ppm:	< ± (50ppm +2% of measuring value)		
and 1013mbar	05000ppm:	< ± (50ppm +3% of measuring value)		
	010000ppm:	< ± (100ppm +5% of measuring value)		
Response time τ _{ss} ¹⁾	< 195s			
Temperature dependence	typ. 2ppm CO,/°C			
Long term stability	typ. 20ppm / year			
Sample rate	approx. 15s		_	

-1mA < I_, < 1mA

Temperature (passive output)

Type of T-Sensor please see ordering guide

Outputs²⁾

Analogue Output 0...2000 / 5000 / 10000ppm

Contact material

	0 - 10V	-1mA < I < 1mA	
	4 - 20mA	R < 500 Ohm	
Switching Output		L	
Max. switching voltage	50V AC / 60V DC		
Max. switching load	0.7A at 50V AC	1A at 24V DC	
Min. switching load	1mA at 5V DC		

0 - 5V

Ag+Au clad

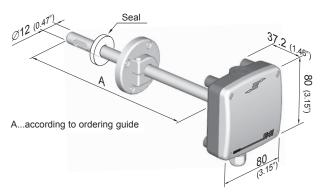
General

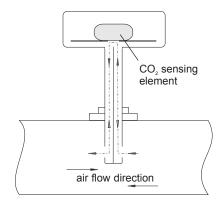
ierai			
Supply voltage	24V AC ±20%	15 - 35V DC	
Current consumption	typ. 10mA + output of	current	
	max. 0.5A for 0.3s		
Warm up time ³⁾	< 5 min		
Housing / protection class	PC / housing: IP65	, probe: IP20	
Cable gland	M16 x 1.5	cable Ø 4.5 - 10 mm (0.18 - 0.39")	(
Electrical connection	screw terminals max	k. 1.5 mm² (AWG 16)	
Electromagnetic compatibility	EN61326-1	FCC Part 15	
	EN61326-2-3	ICES-003 ClassB	
Working temperature and conditions	-2060°C (-4140°F)	095% RH (not condensating)	
Storage temperature and conditions	-2060°C (-4140°F)	095% RH (not condensating)	

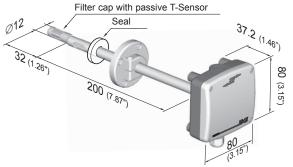
- 1) minimum flow speed 1m/s (200ft/min)
- 2) Versions with analog output can be provided with a passive temperature sensor. This is fitted in the filter cap.
- 3) warm up time for performance according to specification

Dimensions (mm)

Operation Principle







Connection Diagram

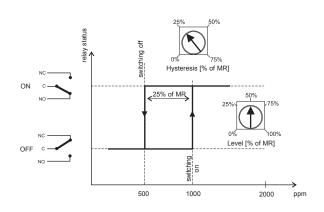
Analogue Output Analog Ausgang

EE85-xC2/3x

Power supply 24V AC ±20% 15 - 35V DC GND Passive T-Sensor optional. EE85-xC6x Power supply 24V AC ±20% 15 - 35V DC mA Passive T-Sensor optional.

Switching Output

EE85-xCSx



Ordering Guide

iei iiig				
MEASURING RANGE	MODEL	ОИТРИТ	T-SENSOR (only passive)	PROBE LENGTH (see dimensions "A")
02000ppm (2) 05000ppm (5) 010000ppm (10)	CO ₂ (C) CO ₂ + T _{passive} (CP)	0 - 5V (2) 0 - 10V (3) 4 - 20mA (6) switching output ¹)(S)	Pt 100 DIN A (A) Pt 1000 DIN A (C)	50mm (2) 200mm ²⁾ (5)
EE85-				

Order Example

EE85-5C35

measuring range:	05000ppm
model:	CO,
output:	0 - 10V
probe length:	200mm

¹⁾ Switching output (S) only available for model C 2) Version CP only possible with 200mm (7.87").